# 2012-2013 School Progress Report

## **John Marshall School**

Address	4500 Griscom St.	Grade Range	K-5
	Philadelphia, PA 19124	Comprehensive CTE	No

Phone / Fax 215.537.2521 / 215.537.2847 Admissions Category Neighborhood

Website www.philasd.org/schools/marshall Turnaround Model N/A

#### Welcome

The School Progress Report (SPR) provides parents, families, and community members with valuable information on the progress schools are making towards District-wide goals. Each school receives a score and a corresponding performance tier at the overall and domain levels. Each school also receives two rankings: one within all schools of the same grade configuration (City Rank) and one within a peer group of schools with similar student demographics (Peer Rank). A school is designated a City Leader if it ranks first among all schools with the same grade configuration. A school is designated a Peer Leader if it ranks first in its peer group.

## **Scoring Summary**

TIER:	■□□□ INTERVENE (0-24%)	□ ■ □ □ WATCH (25-49%)		■ REINFORCE (50-74%	<b>(6)</b> □□□■	MODEL (75-100%)
A scho perfori	RALL ol's overall score represents its mance on the Achievement, Pr bllege & Career (for high school	ogress, Climate,	Score 10%	Performance Tier  INTERVENE	City Rank (Gap to Leader) 62nd of 63 (-74)	Peer Rank (Gap to Leader)  14th of 14 (-43)
The Ac	evement chievement domain measures produced assessments, including ne Exams, and ACCESS for ELI	the DRA, PSSA,	6%	INTERVENE	55th of 63 (-67)	9th of 14 (-26)
standa	ress ogress domain measures grow rdized assessments and progreation (for high schools only).		9%	INTERVENE	56th of 63 (-77)	14th of 14 (-77)
	ate imate domain measures stude hool climate.	nt engagement	20%	INTERVENE	58th of 64 (-80)	10th of 14 (-40)

# Coming in 2014-2015

## Equity

The Equity domain will measure growth on standardized assessments for the lowest performers in a school.

### **Educator Effectiveness**

The Educator Effectiveness domain will measure the effectiveness of school staff.

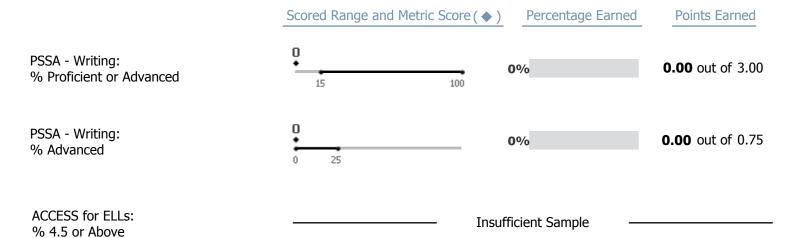
#### Stakeholder Feedback

The Stakeholder Feedback domain will measure the engagement and satisfaction of parents, students, and teachers using feedback from the District-wide Surveys.

### **Achievement**

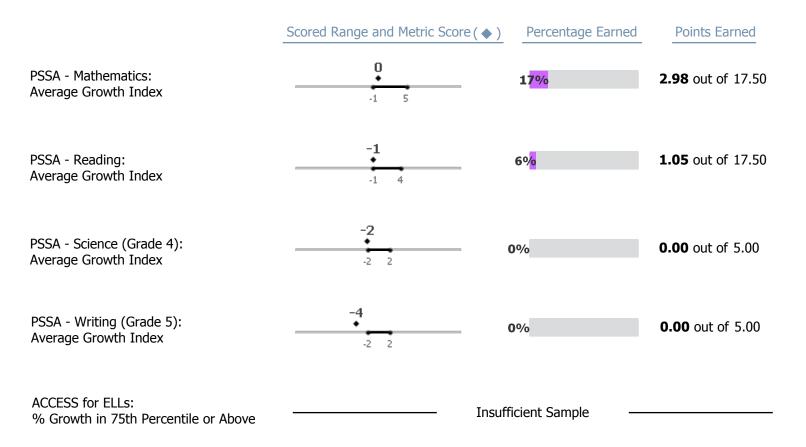
### Scored Range and Metric Score (♠) Percentage Earned **Points Earned** 51 DRA (Grades K-2): 45% **1.01** out of 2.25 % at Target Level 68 PSSA - Reading (Grade 3): **0.03** out of 3.00 1% % Proficient or Advanced PSSA - Reading (Grade 3): **0.08** out of 0.75 **11**% % Advanced PSSA - Mathematics: **0.00** out of 6.00 0% % Proficient or Advanced PSSA - Mathematics: **0.18** out of 1.50 12% % Advanced PSSA - Reading (Grades 4-8): **0.00** out of 6.00 0% % Proficient or Advanced 100 **0.18** out of 1.50 12% PSSA - Reading (Grades 4-8): % Advanced PSSA - Science: **0.18** out of 3.00 6% % Proficient or Advanced PSSA - Science: **0.15** out of 0.75 20% % Advanced


## Achievement (Cont'd.)





# **Progress**





### Climate

